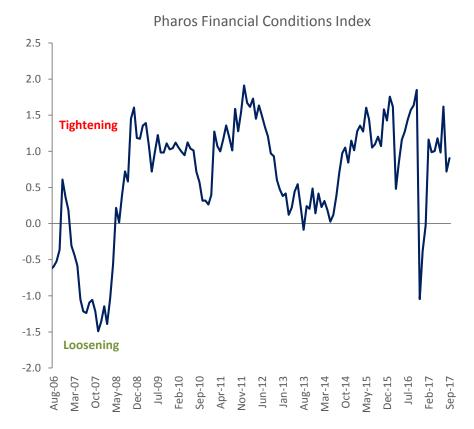


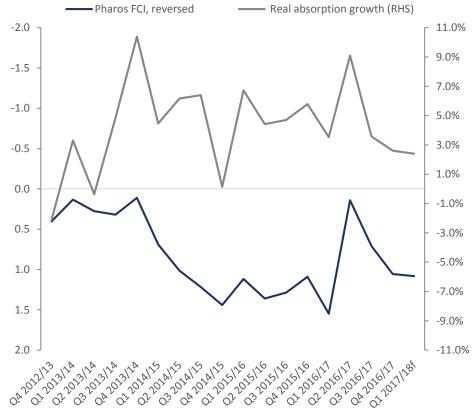
# Financial Conditions Index A Marginal Rebound in September

The Pharos Financial Conditions Index (FCI) rose slightly in September as the yield

curve slope dipped further into negative territory from -2.5% in August to -4.0% in September.

In the light of September data, we lowered our real absorption growth initial forecast in Q1 FY2017/18. This indicates a reduced upside demand risks to the current disinflation path.





Source: Central Bank of Egypt, Egyptian Stock exchange, JP Morgan CPI-broad based REER index, Pharos research

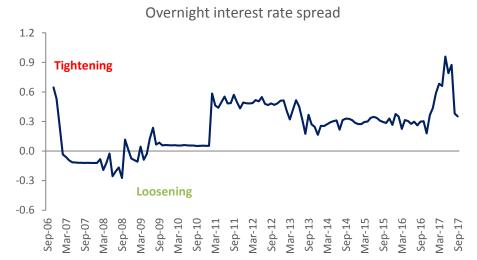
Source: Ministry of Planning, Pharos research

# Financial Conditions Index

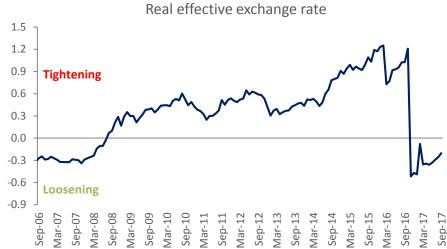
The real broad money supply growth stabilized in September, partly due to the annual inflation rate marginal deceleration from 31.9% in August to 31.6% in September.



The overnight interbank spread was nearly unchanged as the average daily overnight interbank interest rate recorded 0.3% below the mid-corridor policy interest rate in September.



The real effective exchange rate appreciated by 2.0% in September, partly as the EGP nominal exchange rate appreciated by 0.5%, in addition to the impact of our trading partners' inflation deceleration pace in September.



Yields have continued to decline for the second consecutive month, however, the 10-year yield decline was larger than the drop in the 3-month yield. Such a pace led the slope of the yield curve to record -4.0% in September, reflecting a tighter liquidity.

Yield curve slope



# Financial Conditions Index

#### Methodology

Pharos Financial Conditions Index (FCI) provides our clients with a quantitative tool to assess the stance of the Egyptian macroeconomic policy through tracking key financial market indicators. The Pharos FCI is also a useful leading indicator of the economic activity in Egypt which is more efficient, in our view, than other sentiment indices (e.g. Purchasing Managers' Index).

Our monthly FCI includes five sub-indices, which are weighted to reflect the relative importance of each variable in affecting GDP, and normalized by subtracting the mean and dividing by the standard deviation for each sub-index.

What do we track?

- 1. Real broad money supply (% YoY) as a measure of domestic liquidity.
- 2. The EGX30 Index (%YoY).
- 3. The overnight interbank spread.
- 4. The yield curve slope.
- 5. Real effective exchange rate (REER).



# **Financial Conditions Index**

# **Pharos Securities - Sales and Trading**

Essam Abdel Hafiez
Managing Director
+202 27393687
essam.abdelhafiez@pharosholding.com

Ahmed Raafat
VP Local Institutional Sales
Local Institutional Sales
+202 27393627
ahmed.raafat@pharosholding.com

Seif Attia Head of Local Sales +202 27393682 seif.attia@pharosholding.com

Ahmed Abutaleb Head of Foreign Sales +202 27393632 ahmed.abutaleb@pharosholding.com

Sherif Shebl AVP of Foreign Sales +202 27393634 sherif.shebl@pharosholding.com

Omar Nafie
Associate of Foreign Sales
+202 27393635
foreignsales@pharosholding.com

Sally Refaat Head Online Trading +202 27393675 sally.refaat@pharosholding.co



#### **Disclaimer**

This Report is compiled and furnished solely for informative purposes to be considered by the intended recipients who have the knowledge to assess the information contained herein. Pharos Research ('Pharos') makes no representation or warranty, whether expressed or im-plied, as to the accuracy and/or completeness of the information contained herein or any other information that may be based on the data/ information enclosed. Furthermore, Pharos hereby disclaims any and all liabilities of any nature relating to or resulting from the use of the contents of this Report. This Report shall not be approached as an investment solicitation nor shall it be considered as legal or tax advises. Pharos highly recommends that those viewing this Report seek the advice of professional consultants. None of the materials provided in this Report may be used, reproduced or transmitted, in any form or by any means, electronic or mechanical, including recording or the use of any information storage and retrieval system, without written permission from Pharos.

This report was prepared, approved, published and distributed by Pharos Securities Brokerage company located outside of the United States (a "non-US Group Company"). This report is distributed in the U.S. by LXM LLP USA, a U.S. registered broker dealer, on behalf of Pharos Securities Brokerage only to major U.S. institutional investors (as defined in Rule 15a-6 under the U.S. Securities Exchange Act of 1934 (the "Exchange Act")) pursuant to the exemption in Rule 15a-6 and any transaction effected by a U.S. customer in the securities de-scribed in this report must be effected through LXM LLP USA.

Neither the report nor any analyst who prepared or approved the report is subject to U.S. legal requirements or the Financial Industry Reg-ulatory Authority, Inc. ("FINRA") or other regulatory requirements pertaining to research reports or research analysts. No non-US Group Company is registered as a broker-dealer under the Exchange Act or is a member of the Financial Industry Regulatory Authority, Inc. or any other U.S. self-regulatory organization. Analyst Certification. Each of the analysts identified in this report certifies, with respect to the companies or securities that the individual analyses, that (1) the views expressed in this report reflect his or her personal views about all of the subject companies and securities and (2) no part of his or her compensation was, is or will be directly or indirectly dependent on the specific recommendations or views ex-pressed in this report. Please bear in mind that (i) Pharos Securities Brokerage is the employer of the research analyst(s) responsible for the content of this report and (ii) research analysts preparing this report are resident outside the United States and are not associated per-sons of any US regulated broker-dealer and that therefore the analyst(s) is/are not subject to supervision by a US broker-dealer, and are not required to satisfy the regulatory licensing requirements of FINRA or required to otherwise comply with US rules or regulations regard ing, among other things, communications with a subject company, public appearances and trading securities held by a research analyst account. Important US Regulatory Disclosures on Subject Companies. This material was produced by Analysis Pharos Securities Brokerage solely for information purposes and for the use of the recipient. It is not to be reproduced under any circumstances and is not to be copied or made available to any person other than the recipient. It is distributed in the United States of America by LXM LLP USA and elsewhere in the world by Pharos Securities Brokerage or an authorized affiliate of Pharos Securities Brokerage. This document does not constitute an offer of, or an invitation by or on behalf of Pharos Securities Brokerage or its affiliates or any other company to any person, to buy or sell any security. The information contained herein has been obtained from published information and other sources, which Pharos Securities Brokerage or its Affiliates consider to be reliable. None of Pharos Securities Brokerage accepts any liability or responsibility whatsoever for the accuracy or completeness of any such information. All estimates, expressions of opinion and other subjective judgments contained herein are made as of the date of this document. Emerging securities markets may be subject to risks significantly higher than more estab-lished markets. In particular, the political and economic environment, company practices and market prices and volumes may be subject to significant variations. The ability to assess such risks may also be limited due to significantly lower information quantity and quality. By accepting this document, you agree to be bound by all the foregoing provisions. LXM LLP USA assumes responsibility for the research reports content in regards to research distributed in the U.S.

LXM LLP USA or its affiliates has not managed or co-managed a public offering of securities for the subject company in the past 12 months, has not received compensation for investment banking services from the subject company in the past 12 months, does not expect to receive and does not intend to seek compensation for investment banking services from the subject company in the next 3 months. LXM LLP USA has never owned any class of equity securities of the subject company. There are not any other actual, material conflicts of interest of LXM LLP USA at the time of the publication of this research report. As of the publication of this report LXM LLP USA, does not make a market in the sub-ject securities.

